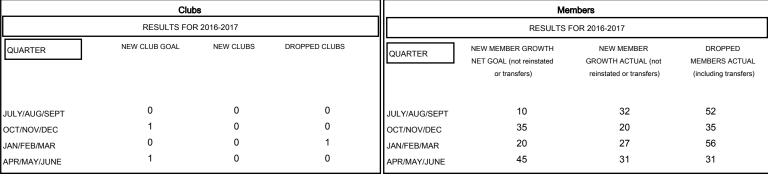


MONTHLY MEMBERSHIP PROGRESS REPORT

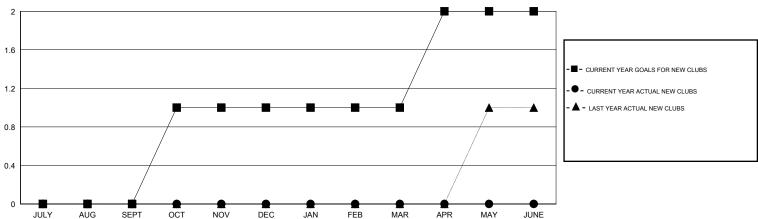
District 26 M1

Results as of: 6/30/2017

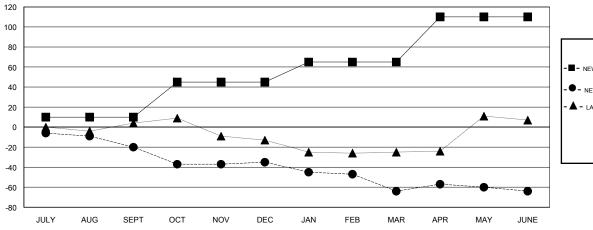
OPEN LOCATION MISSOURI GMT CA



GOALS AND ACTUAL NEW CLUBS CUMULATIVE



GOALS AND ACTUAL MEMBERS CUMULATIVE



MEMBERSHIP DATA

- ■ - NEW MEMBER GROWTH NET GOAL	
- ● - NEW MEMBER GROWTH ACTUAL	
- ▲ - LAST YEAR MEMBERSHIP ACTUAL	

	DROPPED CLUBS: 1	
,	DROPPED MEMBERS	
	DECEASED	23
	CLUB CANCELLED	12
	OTHER	139
	TOTAL	174

27 CLUBS OF 42 ADDED 1 OR MORE	GENDER DISTRIBUTION	
NEW MEMBERS	MALE	871 (76.81%)
	FEMALE	263 (23.19%)

138 TOTAL FAMILY UNIT MEMBERS CLICK HERE FOR CUMULATIVE 70 FAMILY MEMBERS PAYING HALF DUES